M320F

Wheeled Excavator





Engine				
Engine Model	Cat [®] C7.1 ACERT™			
Emissions	U.S. EPA Tier 4 Final			
Net Power (Maximum)				
ISO 9249 at 1,550 rpm	126 kW	169 hp		
ISO 9249/SAE J1349 (metric)		171 hp (PS)		
ISO 13496 at 1,550 rpm (gross)	129.4 kW	174 hp		
Weights				
Operating Weight	18 500-	40,785-		
	20 650 kg	46,385 lb		

Bucket Specifications		
Bucket Capacities	0.35-1.18 m ³	0.46-1.54 yd ³
Working Ranges		
Maximum Reach at Ground Level	9580 mm	31'5"
Maximum Digging Depth	6330 mm	20'9"
Drive		
Maximum Travel Speed	35 km/h	22 mph

M320F Features

Made to keep your costs down.

Not only does the machine give you all the versatility you need, but it does so while providing a great deal of precision and speed with an absolute minimum fuel consumption — and zero impact on your efficiency.

Made to make operation easy and pleasant.

Have a seat, you will be impressed by the quietness and comfort of the cab. Feel relaxed, we help you make sure you're safe.

Enjoy integrated technologies; they act transparently.

When you add the ground level grouped service points that make your maintenance quick and easy and multiple Cat work tools that help you do all kinds of jobs, you simply won't find a better machine.

Contents

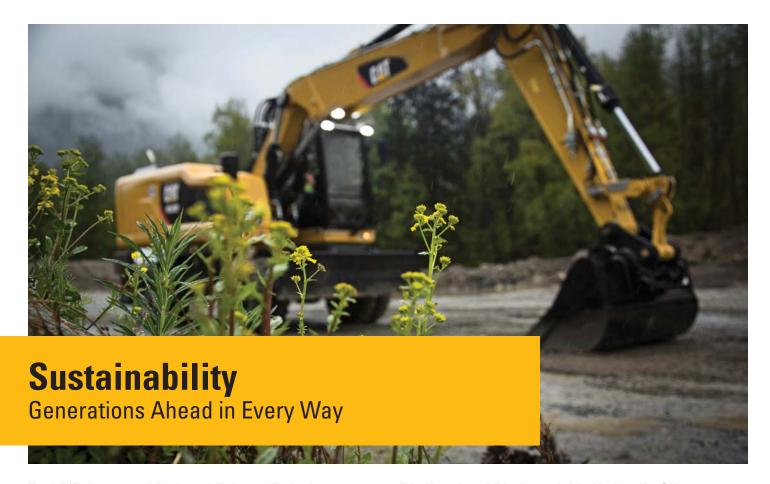
Sustainability	4
Engine	5
Built-in Fuel Savers That Add Up	5
Premium Comfort	6
Simplicity and Functionality	7
The Next Generation	8
Cruise Control	8
Smart Technologies	9
Dig and Go Auto Axle Lock	9
Hydraulics	10
Undercarriage	11
Booms and Sticks	12
SmartBoom™	13
Ride Control	13
Work Tools	14
Serviceability	16
Integrated Technologies	17
Safety	18
Unmatched Visibility	20
Complete Customer Care	20
Specifications	21
Standard Equipment	33
Optional Equipment	34
Notes	35





The new F Series generation is here to help you take on the wide variety of challenges you face every day, more easily and with more pleasure.

F Series - Easier Than Ever.



Fuel Efficiency and Reduced Exhaust Emissions

The engine meets Tier 4 Final emission standards, performs the same amount of work, while burning significantly less fuel than the previous model, which means more efficiency, less resources, and fewer CO_2 emissions.

Quiet Operation

Outstandingly low sound levels, you won't believe your machine is running.

Transparent Technologies and Longer Service Intervals

- The new Eco Modes, Auto Engine Speed Control and Engine Idle Shutdown help further reduce your overall fuel consumption.
- Product LinkTM allows remote monitoring of the machine and helps improve overall efficiency.
- Your Cat dealer can help extend service intervals, meaning fewer fluids and disposals, all adding up to lower costs.

Biodiesel and Biodegradable Hydraulic Oil

- The M320F has the flexibility of running on either ultra-lowsulfur diesel (ULSD) fuel with 15 ppm of sulfur or less or up to B20 biodiesel fuel blended with ULSD.
- Cat BIO HYDO™ Advanced HEES™ reduces the impact on the environment.

Cat Certified Used

This program is a key element in the range of solutions offered by Caterpillar and Cat dealers to help customers achieve growth at the lowest cost while eliminating waste. Used equipment is inspected, guaranteed and ready for work and customers will benefit from a Caterpillar warranty.

Engine

Power, Reliability, and Fuel Economy

The Power and Performance You Need

Constant Power Strategy

Provides a quick response to changing loads, while delivering the same amount of power regardless of operating conditions.

A Transparent Emission Solution That Works.

The Cat C7.1 ACERT engine meets today's Tier 4 Final emission standards, and it does so without interrupting your job process. It is designed to be:

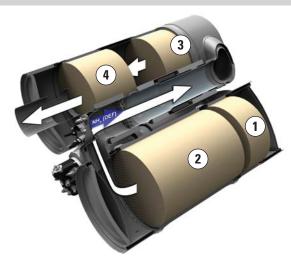
- Transparent: no operator intervention
- Durable: fit for life Diesel Particulate Filter
- Efficient: no work interruption, even in case of extended idling time
- **Simple:** minimum maintenance. Longitudinal engine installation, which further simplifies maintenance.

Biodiesel Not a Problem

The engine can run on up to B20 biodiesel fuel that meets ASTM 6751 standards – all to give you more potential fuel-saving flexibility.

Proven Technology

To assure that our technology will meet your expectations for reliable trouble-free service, we subjected these engines and technologies to extensive operating hours of test and validation.







Built-in Fuel Savers That Add Up

- Automatic Engine Speed Control: lowers engine speed when it is not needed.
- NEW Engine Idle Shutdown (when activated): turns the engine off when it's been idling for more than a pre-set amount of time.
- NEW Cooling System: variable speed and on-demand fan optimizing consumption.
- NEW enhanced Eco Mode: reduces engine speed while delivering the same power.
- Automatic shift to Travel Mode when you start riding: optimizes driveline performance while preserving fuel.

Premium Comfort

Keeps Operators Productive All Shift Long



Legacy from the Renowned Cat Wheeled Excavators

Designed for the operator, our cabs are unique.

Ergonomic Layout

- Frequently used switches are centralized, kept to the minimum and ideally located close to the joysticks.
- Storage compartments are useful... when well designed. The lunch box provides sufficient room to store a hard hat. Several other areas include drink, phone, or key holders.

Comfortable Seat Options

Our seats provide all the comfort needed for a long day of work, including FULL adjustment. All seats are heated and air suspended. Automatic weight adjustment and air cooled seats are available.

Safety - Not an Option

ROPS/FOGS cabs, seat belt alarm, safety bar, sideview camera ... among others.

Details That Make the Difference

Have a look at the cab; you will see it is through details that we improve pleasure of operating.

Smart Controls to Reduce Fatigue

- Features like ride control, SmartBoom or Joystick Steering will be precious to increase your productivity.
- New technologies that work transparently like the swing and auto travel lock or the automatic brake and axle lock, reduce the number of tasks you need to do.

Plug, Charge and Play Your Devices

- The 12V 10A power supply socket is conveniently located for charging your laptop, or a tablet.
- A CD/MP3 Radio with speakers and USB port is available.







Simplicity and Functionality

For Ease of Operation

A Cab Just for You – Fully Adjustable

- · Joystick consoles, in height and angle
- Steering column adjustment, not only tilting fore/aft but also in height
- Hydraulic sensitivity of the machine to make it more or less aggressive
- · Joystick controls, buttons and thumb wheels
- Automatic air conditioning

Incredibly Low Sound Levels, Less Fatigue

Increased cab pressure, preventing from dust entry, combined with the new design contributes to reducing sound. Add in new hydro mounts to fix the cab on the frame and you have a cab that's as quiet as any of today's premium cars.

Outstanding Visibility: See the Difference!

- Standard LED working lights and halogen roading lights
- Standard LED dome light
- All glass areas have been drastically increased
- Choice of 70/30 front windshield or one-piece windshield
- New wide angle mirrors including a lower mirror for better visibility to the ground
- Parallel intermittent (four speeds) wipers covering the whole windshield

Standard Rear and Side Wide Angle Cameras


Cameras let you see what's going on around. The image from the side camera is displayed on an additional wide color screen, offering the full view from the front to the rear of the machine. The rear camera is integrated into the counterweight for enhanced protection.

Large Color Monitor

Easy to read and in local language, the high resolution LCD monitor will keep you aware of any important information. "Quick Access" buttons allow a quick selection of favorite functions. The tool select function lets you preset up to ten different hydraulic attachments for quick tool changes.

The Next Generation

Easier Than Ever



Make the Move to the Next Generation

Refinements. From the whole design to the smallest details. Convenient features, new advanced and transparent technologies, not only to reduce emissions but to further improve your daily experience when working with our products.

Easier Than Ever

Work like no other with our wheeled excavators. The F Series generation is made to help you take on the wide variety of the challenges you face every day, more easily and with more pleasure, to keep you on the road to your success.

Cruise Control

Focus on the Road, Not on Your Foot



Cruise Control

No need to press the pedal all the time.

- · Choose the very speed you wish
- Press the quick access button on the monitor
- Enjoy the ride

It's as Easy as That.



Smart Technologies

Press Go and Relax

Swing and Auto Travel Lock: As Fast, As Easy, As Safe

No need for the operator to bend to engage the swing lock pin.

- Just press a button,
- Align the upper to the lower frame,
- Enjoy the ride: a green indicator confirms the swing and the implements have been automatically locked.

It's As Easy As That.


Integrated Pin Code – Switch Off and Relax

No need to buy an optional security system to protect your equipment against theft.

- The pin code is integrated into the monitor (standard)
- Entering the right code allows the engine to start

The Machine Security System (MSS – optional) adds even more protection when needed.





Dig and Go Auto Axle Lock

Presses the pedal for you, reducing the number of actions you need to do

The machine automatically detects when the service brake and axle need to be locked (like when digging), or unlocked (roading), hence removing the need for the operator to systematically press the pedal.

Brake and axle are released automatically by pressing the travel pedal again.

Hydraulics

Fast, Precise, Flexible

When it comes to moving material quickly, you need efficient hydraulics – the type the F Series can deliver.

Efficient Design, Smart and Fast

- Simple Design: The new hydraulic valve compartment and routings offer a simple and clean design to help ensure durability. Everything is reachable from ground level.
- Smart Main Hydraulics: The system allows reducing the load on the engine when not needed, which translates into lower fuel consumption.
- Dedicated Secondary Hydraulics: A closed hydraulic circuit is dedicated to the swing only. Having two separate pumps, one for the swing and the other for the other functions allows faster and smoother combined movements.

Control Like No Other

- Electronic Pump Control Controllability is one of the main attributes of Cat excavators, and one of the key contributors to this is the Electronic Pump Control (EPC) that's designed to improve response time and precision. It puts flow exactly where you need it, when you need it, which means a much smoother operation and greater efficiency.
- Adjustable Hydraulic Sensitivity Allows you to adjust the aggressiveness of the machine according to the application.
- Stick Regeneration Circuit Increases efficiency and helps enhance controllability for higher productivity.

Proportional Auxiliary Hydraulics, Tremendous Versatility

Medium pressure function (for tilting buckets or rotating tools), high pressure lines and circuit, hydraulic quick coupler circuit: they all come standard, which allows you to switch from one work tool to another, without the need to add lines and hydraulic circuits.











Heavy Duty Axles

Long life with effective heavy duty axles. The transmission is mounted directly on the rear axle for protection and optimum ground clearance. The front axle offers wide oscillating and steering angles.

Advanced Disc Brake System

Minimizes the rocking effect when working free on wheels. The disc brake system acts directly on the hub instead of the drive shaft to avoid planetary gear backlash.



Fenders (optional)

Fenders provide excellent coverage of all tires, protecting the machine and surroundings from mud and stones being thrown up.



Joystick Steering

Keep both hands on the joysticks even when simultaneously moving the implements and repositioning the machine, by the use of the slider switch on the right joystick.

New Blade Design

- Parallel kinematic to keep the blade parallel to the ground, in every height position
- A profile that allows material to roll better and minimizes material packing

Booms and Sticks

Options To Take on Your Far-reaching or Up-close Tasks

Rugged Performance

Booms and sticks are welded, box section structures with thick, multi-plate fabrications in high stress areas for the tough work you do.

Flexibility

The choice of various booms and sticks provides the right balance of reach and digging forces for all applications.

Sticks

- Medium stick 2500 mm (8'2") for greater crowd force and lift capacity
- Long stick 2800 mm (9'2") for greater depth and reach
- Industrial stick 3300 mm (10'10") for use with grapples in material handling and industrial applications

Booms

- Variable Adjustable (VA) improved right side visibility and roading balance. When working in tight quarters or lifting heavy loads, the VA boom offers the best flexibility.
- One-Piece Boom Fits best for all standard applications such as truck loading and digging. A unique straight section in the curve of the side plate reduces stress flow and helps increase boom life.







SmartBoom

Reduces Stress and Vibration

Rock Scraping


Scraping rock and finishing work is easy and fast. SmartBoom simplifies the task and allows more focus on stick and bucket, while the boom freely goes up and down without using pump flow.

Hammer Work

The front parts automatically follow the hammer while penetrating the rock. Blank shots or excessive force on the hammer are avoided resulting in longer life for the hammer and the machine. Similar advantages with vibratory plate compactors.

Truck Loading

Loading trucks from a bench is more productive and fuel efficient as the return cycle is reduced while the boom down function does not require pump flow.



Ride Control

Fast Travel Speed with More Comfort

The ride control system lets you travel faster over rough terrain with improved ride quality for the operator. Accumulators are acting as shock absorbers to dampen the front part motion. It can be activated through a button located on the soft switch panel in the cab.



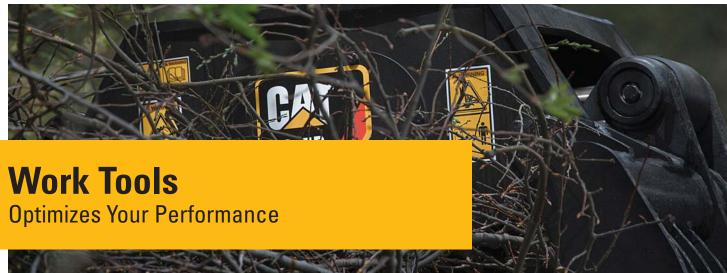














Job Site Confidence

From the operators seat, visual and audible indicators help assure that the attachment is coupled. Your Cat excavator hydraulics, mechanisms inside the coupler, and digging forces all work together to assure the attachment stays engaged. The Cat Pin Grabber coupler is the secure way to decrease downtime by allowing quick attachment change and increase job site flexibility.









Power Match

Match your Cat hydraulic work tools to your Cat machine, and get the most out of the standard, built-in software. Work tool changes have never been easier!

Get the Most from Your Machine

If you have multiple tasks to get done, the M320F can help. You can easily expand all the possibilities it offers by utilizing any of the variety of Cat attachments.

Dig, Load, Finish and Compact

A wide range of buckets offers solutions for digging, trenching, loading and finishing works. The addition of a Cat Compactor will introduce your machine to utility work, site prep, road repair and pipeline work.

Move and Handle Material

Choose from one of three different thumb styles to work with your bucket and you have the instant ability to move and handle brush, rocks and debris.

Demolish and Break

Our hammer includes a buffer to improve your comfort and protect your machine from vibration. Fully enclosed, it is ideal when working in noise regulated areas.

Sort and Load

Demolition and Sorting Grapples bring your machine into demolition and waste handling opportunities. Jaws open wide to move volumes, yet are nimble enough to pull a single copper wire out of a pile. Their 360° rotation capability allows you to place the grapple where you want it without moving the machine.

Scrap and Recycle

Shears also have the ability to rotate 360°. A pulverizer allows you to crush and reduce concrete.

Serviceability

When Uptime Counts

Convenient Access Built In

You can reach routine maintenance items like fuel and engine oil filters and fluid taps at ground level while fuel and DEF tank with engine air filter are accessible from the safety of the slip-resistant new service platform. Compartments feature wide composite service doors, designed to be more resistant to shocks, which all include gas struts to facilitate the opening. Components are now gathered in specific dedicated compartments, like the special electrical compartments.

A Cool Design for Any Temperature

The side-by-side and radial fan design allows greater cooling performance. The system is completely separated from the engine compartment to reduce noise and heat and all radiators are gathered in the same compartment while featuring easy-to-clean cores with a tilting device that requires no tool to unlock.

A Fresh Idea

Ventilation inside the cab allows outside air to enter through a fresh air filter. The filter is located on the side of the cab to make it easy to reach, and it is protected by a lockable door that can be opened with the engine key.

Lube and Fuel Standard Features

An electric lubricator system is an available time-saving standard feature for greasing the whole upper carriage. Greasing points for the undercarriage are kept to a minimum and grouped. An electric refueling pump is also standard. The hose is stored in a dedicated tray, for more cleanliness. Add in the new electric lift pump removing the need to prime the system manually, the standard fuel and water separator and you get a machine that does the fastidious works for you.

Keep it simple.









Integrated Technologies

It Pays to Know



Asset Double

Ostalboard Location Alerts Health Maintenance System Details

Status

Asset D
CAT Day

Open Airets

Open Air

Cat Connect makes smart use of technology and services to improve your job site efficiency. Using the data from technology-equipped machines, you'll get more information and insight into your equipment and operations than ever before.

Cat Connect technologies offer improvements in these key areas:



Equipment Management – increase uptime and reduce operating costs.



Productivity – monitor production and manage job site efficiency.



Safety – enhance job site awareness to keep your people and equipment safe.

Featured Cat Connect technologies include the following:

Link

Link technologies provide wireless capability to machines to enable two-way transfer of information collected by on-board sensors, control modules, and other Cat Connect technologies.

Manage Your Machine Remotely

Cat Product Link is a system that is deeply integrated into the machine monitoring system to take the guesswork out of managing your equipment. The system tracks location, hours, fuel usage, productivity, idle time, and diagnostic codes and shares it with you through VisionLink® to help you maximize efficiency, improve productivity, and lower operating costs.

CAT CONNECT









Safety

Your Safety Is NOT An Option

Embedded Features

Smart devices are embedded to offer as much safety as possible for your operators and help enforce safe behavior:

- Safety seat belt and warning indicators (monitor)
- Automatic swing lock
- Automatic brake and axle lock
- Safety lever, preventing exit when the implements are not locked out
- Emergency shut off switch and battery switch disconnect
- Adjustable travel alarm
- Lowering check valves

Safe and Quiet Cab

The all-new cab provides you with a safe environment. It also contributes to your comfort with limited vibrations and drastically reduced sound levels.







Access into the cab of a wheeled excavator has always been a challenge. We bring a solution to allow you to safely climb into the cab:


- Three longer access steps, aligned with the cab entry
- Anti-skid plates on all walkways and steps reducing slipping hazards
- Convenient door handrail
- Additional extended handrail, from the top to the bottom of the cab
- Tiltable console, not to obstruct entry into the cab
- Safety lever built into the tiltable console to make sure the way in and out is free of obstacle



- 1) Laminated windshield and skylight window
- 2) Lowering check valves
- 3) Safety seat belt indicator
- 4) Safety lever
- 5) Emergency shut-off switch
- 6) Automatic brake and axle lock
- 7) Punched, anti-slippery walking surfaces
- 8) Battery switch disconnect
- 9) Swing and implement electronic lock
- 10) Adjustable travel alarm
- 11) All doors equipped with spring gas cylinders
- 12) Emergency hammer and exit
- 13) ROPS/FOGS compatible cab
- 14) Sound proofing
- 15) Beacon available
- 16) Falling Object Guard compatibility

Smart Lighting

- LED lights for all working lights for enhanced night-time visibility
- Halogen lights for all roading lights
- LED dome light for better illumination inside the cab




Great Views

- Enlarged glass gives you excellent visibility to the front, top, rear, and sides, even to the right
- Standard rearview camera gives you a clear field of view behind the machine through the monitor. Camera is integrated into the counterweight.
- Standard sideview camera, to check nothing is hidden to you from the front right hand side to the rear of the machine
- Lenses of all the cameras are wide angle and heated
- All mirrors are wide angle and allow view not only around the machine but also to the ground

Unmatched Visibility

Make Sure Nothing Is Hidden to You



Visibility all around is critical, especially for machines which go on public roads.

- 1) Increased skylight and windshield glass area
- 2) Improved lighting with standard LED lights for all working lights
- 3) Optional heated mirrors
- 4) Great left hand side visibility with the new all glass door
- 5) Halogen roading lights
- 6) Wide rear window
- 7) Reflecting red lights on rear and blade/outriggers
- 8) Standard wide rearview camera
- 9) Standard side camera and dedicated wide monitor
- 10) Large right hand side window
- 11) Mirrors, wide angle, with additional lower mirror for ground visibility


Complete Customer Care

Your Cat Dealer Will Support You Like No Other

Support You Can Count On

From helping you to choose the right machine to knowledgeable on-going support, Cat dealers provide the best-in-sales and services.

- Best long-term investment with financing options and services
- Productive operation with training programs
- Preventive maintenance and guaranteed maintenance contracts
- Uptime, with best-in-class parts availability
- Repair, rebuild, or replace? Your dealer can help evaluate the best option.



Engine					
Engine Model	Cat C7.1 ACERT ⁽¹⁾				
Ratings	1,550 rpm				
Engine Gross Power (maximum)					
ISO 14396	129.4 kW	174 hp			
ISO 14396 (metric)		176 hp (PS)			
Net Power (Rated) ⁽²⁾					
ISO 9249/SAE J1349	126 kW	169 hp			
ISO 9249/SAE J1349 (metric)		171 hp (PS)			
80/1269/EEC	126 kW	169 hp			
Net Power (maximum)					
ISO 9249/SAE J1349	126 kW	169 hp			
ISO 9249/SAE J1349 (metric)		171 hp (PS)			
80/1269/EEC	126 kW	169 hp			
Bore	105 mm	4.1 in			
Stroke	135 mm	5.3 in			
Displacement	7.01 L	427.8 in ³			
Maximum Torque at 1,400 rpm	830 N·m	612.0 lbf-ft			
Number of Cylinders	6				

- (1) Meets Tier 4 Final emission standards.
- $^{(2)}$ Rated speed 1,550 rpm. Constant power from 1,500-1,550 rpm.
- Net power advertised is the power available at the flywheel when engine is equipped with air cleaner, Cat Emission Module (EM) exhaust gas aftertreatment, alternator, and cooling fan running at intermediate speed.
- No deratings required up to 3000 m (9,842 ft) altitude. Automatic derating occurs after 3000 m (9,842 ft).

Transmission		
Forward/Reverse		
1st Gear	10 km/h	6.2 mph
2nd Gear	35 km/h	21.7 mph
Creeper Speed		
1st Gear	3 km/h	1.9 mph
2nd Gear	12 km/h	7.5 mph
Drawbar Pull	103 kN	23,155 lb
Maximum Gradeability	64%	

Swing Mechanism		
Swing Speed	10.5 rpm	
Swing Torque	48 kN·m	35,403 lbf-ft

Undercarriage				
Ground Clearance	370 mm	14.6 in		
Maximum Steering Angle	35°			
Oscillation Axle Angle	±8.5°			
Minimum Turning Radius				
Standard Axle				
Outside of Tire	6400 mm	21.0 ft		
End of VA Boom	7000 mm	23.0 ft		
End of One-Piece Boom	8300 mm	27.2 ft		
Wide Axle				
Outside of Tire	6500 mm	21.5 ft		
End of VA Boom	7300 mm	23.3 ft		
End of One-Piece Boom	8500 mm	27.9 ft		
Service Refill Capacities				
Fuel Tank (total capacity)	415 L	109.6 gal		
Diesel Exhaust Fluid Tank	34.5 L	9.1 gal		
Cooling System	46.9 L	12.4 gal		
Engine Crankcase	18.5 L	4.9 gal		
Rear Axle Housing (differential)	14 L	3.7 gal		
Front Steering Axle (differential)	10.5 L	2.8 gal		
Final Drive	2.5 L	0.7 gal		
Powershift Transmission	2.5 L	0.7 gal		
Weights				
Operating Weights*	18 500 kg- 20 650 kg	40,785- 45,525 lb		
Weights				
VA Boom				
Rear Dozer Only	18 950 kg	41,778 lb		
Rear Dozer, Front Outriggers	19 950 kg	43,982 lb		
Front and Rear Outriggers	20 150 kg	44,423 lb		
One-Piece Boom				
Rear Dozer, Front Outriggers	19 450 kg	42,880 lb		
Front and Rear Outriggers	19 650 kg	43,321 lb		
Sticks**				
Medium (2500 mm/8'2")	930 kg	2,050 lb		
Long (2800 mm/9'2")	970 kg	2,138 lb		
Industrial (3300 mm/10'10")	500 kg	1,102 lb		
Counterweight				
Standard	3700 kg	8,157 lb		
Optional	4200 kg	9,259 lb		

^{*}Operating weight includes medium stick, 3700 kg (8,157 lb) counterweight, full fuel tank, operator, quick coupler (245 kg/540 lb), bucket (635 kg/1,400 lb) and dual pneumatic tires. Weight varies depending on configuration.

^{**}Includes cylinder, bucket linkage, pins and standard hydraulic lines.

Hydraulic System					
Tank Capacity	153 L	40.4 gal			
System	240 L	63.4 gal			
Maximum Pressure					
Implement Circuit					
Normal	350 bar	5,076 psi			
Heavy Lift	370 bar	5,366 psi			
Travel Circuit	350 bar	5,076 psi			
Auxiliary Circuit					
High Pressure	350 bar	5,076 psi			
Medium Pressure	210 bar	3,046 psi			
Swing Mechanism	310 bar	4,496 psi			
Maximum Flow					
Implement/Travel Circuit	294 L/min	78 gal/min			
Auxiliary Circuit					
High Pressure	294 L/min	78.0 gal/min			
Medium Pressure	49 L/min	12.9 gal/min			
Swing Mechanism	110 L/min	29.0 gal/min			
Tires					
Standard	10.00-20 (D	ual Pneumatic)			
Optional	11.00-20 (Dual Pneumatic)				
•	445/70/R19.5 TL XF (Single Pneumatic) 10.00-20 (Dual Solid Rubbe				
Blade					
	10.00-20 (Du				
Blade Type	10.00-20 (Du Parallel	ual Solid Rubbe			
Blade Type Blade Roll-Over Height	Parallel 576 mm	22.7 in			
Blade Type Blade Roll-Over Height Width (standard axles)	Parallel 576 mm 2550 mm	22.7 in 100.4 in			
Blade Type Blade Roll-Over Height Width (standard axles) Width (wide axles)	Parallel 576 mm	22.7 in			
Blade Type Blade Roll-Over Height Width (standard axles) Width (wide axles) Sustainability	Parallel 576 mm 2550 mm 2750 mm	22.7 in 100.4 in			
Blade Type Blade Roll-Over Height Width (standard axles) Width (wide axles) Sustainability Engine Emissions	Parallel 576 mm 2550 mm	22.7 in 100.4 in			
Blade Type Blade Roll-Over Height Width (standard axles) Width (wide axles) Sustainability Engine Emissions Fluids (Optional)	Parallel 576 mm 2550 mm 2750 mm	22.7 in 100.4 in 108.3 in			
Blade Type Blade Roll-Over Height Width (standard axles) Width (wide axles) Sustainability Engine Emissions	Parallel 576 mm 2550 mm 2750 mm Tier 4 Final	22.7 in 100.4 in 108.3 in			
Blade Type Blade Roll-Over Height Width (standard axles) Width (wide axles) Sustainability Engine Emissions Fluids (Optional) Cat Bio HYDO Advanced	Parallel 576 mm 2550 mm 2750 mm Tier 4 Final Readily biod Flower eco-	22.7 in 100.4 in 108.3 in			
Blade Type Blade Roll-Over Height Width (standard axles) Width (wide axles) Sustainability Engine Emissions Fluids (Optional)	Parallel 576 mm 2550 mm 2750 mm Tier 4 Final Readily biod Flower eco- Meets EN14	22.7 in 100.4 in 108.3 in degradable EU label certified 4214 or			
Blade Type Blade Roll-Over Height Width (standard axles) Width (wide axles) Sustainability Engine Emissions Fluids (Optional) Cat Bio HYDO Advanced	Parallel 576 mm 2550 mm 2750 mm Tier 4 Final Readily biod Flower eco- Meets EN14 ASTM D67	22.7 in 100.4 in 108.3 in degradable EU label certified 4214 or			
Blade Type Blade Roll-Over Height Width (standard axles) Width (wide axles) Sustainability Engine Emissions Fluids (Optional) Cat Bio HYDO Advanced	Parallel 576 mm 2550 mm 2750 mm Tier 4 Final Readily biod Flower eco- Meets EN14 ASTM D67	22.7 in 100.4 in 108.3 in degradable EU label certified 4214 or 51 with EN590			
Blade Type Blade Roll-Over Height Width (standard axles) Width (wide axles) Sustainability Engine Emissions Fluids (Optional) Cat Bio HYDO Advanced Biodiesel up to B20	Parallel 576 mm 2550 mm 2750 mm Tier 4 Final Readily biod Flower eco- Meets EN14 ASTM D67 or ASTM D	22.7 in 100.4 in 108.3 in degradable EU label certified 4214 or 51 with EN590			
Blade Type Blade Roll-Over Height Width (standard axles) Width (wide axles) Sustainability Engine Emissions Fluids (Optional) Cat Bio HYDO Advanced Biodiesel up to B20	Parallel 576 mm 2550 mm 2750 mm Tier 4 Final Readily biod Flower eco- Meets EN14 ASTM D67 or ASTM D	22.7 in 100.4 in 108.3 in degradable EU label certified 4214 or 51 with EN590			
Blade Type Blade Roll-Over Height Width (standard axles) Width (wide axles) Sustainability Engine Emissions Fluids (Optional) Cat Bio HYDO Advanced Biodiesel up to B20 Wibration Levels	Parallel 576 mm 2550 mm 2750 mm Tier 4 Final Readily biod Flower eco- Meets EN14 ASTM D67 or ASTM D	22.7 in 100.4 in 108.3 in degradable EU label certified 4214 or 51 with EN590			
Blade Type Blade Roll-Over Height Width (standard axles) Width (wide axles) Sustainability Engine Emissions Fluids (Optional) Cat Bio HYDO Advanced Biodiesel up to B20 Vibration Levels Maximum Hand/Arm	Parallel 576 mm 2550 mm 2750 mm Tier 4 Final Readily biod Flower eco- Meets EN14 ASTM D67 or ASTM D Mineral dies	22.7 in 100.4 in 108.3 in degradable EU label certified 4214 or 51 with EN590 975 Standard sel fuels			
Blade Type Blade Roll-Over Height Width (standard axles) Width (wide axles) Sustainability Engine Emissions Fluids (Optional) Cat Bio HYDO Advanced Biodiesel up to B20 Vibration Levels Maximum Hand/Arm ISO 5349:2001	Parallel 576 mm 2550 mm 2750 mm Tier 4 Final Readily biod Flower eco- Meets EN14 ASTM D67 or ASTM D Mineral dies	22.7 in 100.4 in 108.3 in degradable EU label certified 4214 or 51 with EN590 975 Standard sel fuels			

Standards	
ROPS	ROPS (Rollover Protective Structure) offered by Caterpillar meets ROPS criteria ISO 12117-2:2008
FOPS	FOPS (Falling Object Protective Structure) meets FOPS criteria ISO 10262:1998 and SAE J1356:2008
Cab/Sound Levels	Meets appropriate standards as listed below

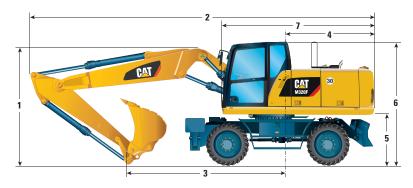
Sound Performance	
Operator Sound	
2000/14/EC	71 dB(A)
Spectator Sound	
2000/14/EC	100 dB(A)

- Operator Sound The operator sound level is measured according to the procedures specified in 2000/14/EC, for a cab offered by Caterpillar, when properly installed and maintained and tested with the door and windows closed.
- Exterior Sound The labeled spectator sound power level is measured according to the test procedures and conditions specified in 2000/14/EC.
- Hearing protection may be needed when operating with an open operator station and cab (when not properly maintained for doors/ windows open) for extended periods or in noisy environment(s).

Blade		
Blade Type	Parallel	
Blade Options – Width	2550 mm, 2750 mm	100.4 in, 108.3 in
Blade Total Height	680 mm	2'3"
Maximum Lowering Depth from Ground	130 mm	0'5"
Maximum Raising Height above Ground	495 mm	1'7"

Dimensions

Dimensions are with 10.00-20 tires. All dimensions are approximate.

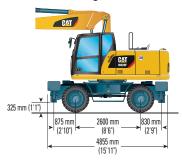


		Variable Adjustable Boom			One	One-Piece Boom		
Stick Length	mm (ft/in)	2500 (8'2")	2800 (9'2")	3300* (10'10")	2500 (8'2")	2800 (9'2")	3300* (10'10")	
1 Shipping Height with Guard Falling Object and Handrails Lowered (highest point between boom and cab)	mm (ft/in)	3330 (10'11")		3320 (10'11")		3290 (10'10")		
2 Shipping Length	mm (ft/in)	9025 (29'7")	9025 (29'7")	8920 (29'3")	8915 (29'3")	8890 (29'2")	9065 (29'9")	
3 Support Point	mm (ft/in)	3495 (11'6")	3315 (10'11")	3270 (10'9")	3640 (11'11")	3500 (11'6")	3070 (10'1")	
4 Tail Swing Radius	mm (ft/in)	2570 (8'5")						
5 Counterweight Clearance	mm (ft/in)	1280 (4'2")						
6 Cab Height – No Guard Falling Object, Handrails Lowered	mm (ft/in)	3190 (10'6")						
With Handrails not Lowered	mm (ft/in)	3260 (10'9")						
With Guard Falling Object	mm (ft/in)	3320 (10'11")						
7 Overall Machine Width								
Standard Axle	mm (ft/in)	2550 (8'4")						
Wide Gauge Axle	mm (ft/in)			2750	(9'0")			

^{*}Industrial Stick. Available from 2015.



Undercarriage with 2 sets of outriggers



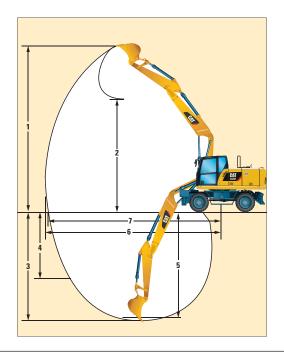


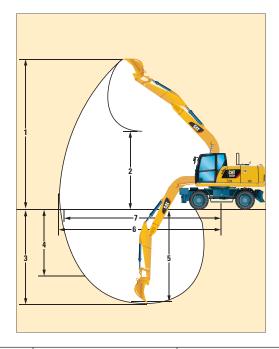
** Maximum tire clearance with outrigger fully down

Undercarriage with 1 set of outriggers and dozer



Working Ranges





		Variable	Adjustab	le Boom	One	e-Piece Bo	oom
Stick Length	mm	2500	2800	3300*	2500	2800	3300*
	(ft/in)	(8'2")	(9'2")	(10'10")	(8'2")	(9'2")	(10'10")
1 Digging Height	mm	9950	10 165	8970	8940	9095	7720
	(ft/in)	(32'8")	(33'4")	(29'5")	(29'4")	(29'10")	(25'4")
2 Dump Height	mm	6970	7180	3980	6140	6290	3200
	(ft/in)	(22'10")	(23'7")	(13'1")	(20'2")	(20'8")	(10'6")
3 Digging Depth	mm	6035	6330	5030	5980	6280	4820
	(ft/in)	(19'10")	(20'9")	(16'6")	(19'7")	(20'7")	(15'10")
4 Vertical Wall Digging Depth	mm (ft/in)	4230 (13'11")	4510 (14'10")	_	3935 (12'11")	4225 (13'10")	_
5 Depth 2.5 m (8'2") in Straight Clean-Up	mm (ft/in)	5930 (19'5")	6235 (20'5")	_	5755 (18'11")	6070 (19'11")	_
6 Reach	mm	9450	9735	8370	9470	9750	8130
	(ft/in)	(31'0")	(31'11")	(27'6")	(31'1")	(32'0")	(26'8")
7 Reach at Ground Level	mm	9270	9565	8170	9295	9580	7920
	(ft/in)	(30'5")	(31'5")	(26'10")	(30'6")	(31'5")	(26'0")
Bucket Forces (ISO 6015)	kN (lbf)		22 427)	_		22 427)	_
Stick Forces (ISO 6015)	kN (lbf)	91 (20,458)	84 (18,884)	_	91 (20,458)	84 (18,884)	

Range values are calculated with GD Bucket, 1200 mm (48 in), 0.98 m³ (1.28 yd³) with tips K080 and CW-30-H.4.N. quick coupler with a tip radius of 1535 mm (5'0"). Bucket and Stick force values are calculated with heavy lift on (no quick coupler) and a tip radius of 1462 mm (4'10").

^{*}Industrial stick has no bucket linkage. All dimensions refer to stick nose.

Bucket Specifications and Compatibility

Contact your Cat dealer for special bucket requirements.

Without Quick Coupler								Va	ariabl	e Adjı	ıstabl	e Boo	m				On	e-Pie	ce Bo	om		
Counterweight									3.	7 mt (8	B,157 I	b)					3.	7 mt (8	8,157	b)		
Stick Length							2	500 m	m (8'2	2")	2	800 m	m (9'2	")	2	500 m	m (8'2	")	2	800 m	m (9'2	<u>?")</u>
	V Cash	VVIGIN	4000	capacity	*1": 7/11	vveignt	Free on wheels	Dozer lowered	set of stabilizers lowered	Fully stabilized	Free on wheels	Dozer lowered	set of stabilizers lowered	Fully stabilized	Free on wheels	Dozer lowered	set of stabilizers lowered	Fully stabilized	Free on wheels	Dozer lowered	l set of stabilizers lowered	Fully stabilized
	mm	in	m³	yd³	kg	lb	Fre	Doz	1 S6	큔	Fre	Doz	1 S6	Full	Fre	Doz	1 S6	∄	Fre	Doz	1.86	∄
	600	24	0.41	0.54	474	1,042																
	750	30	0.56	0.73	522	1,148																
	900	36	0.70	0.92	583	1,283																
General Duty (GD)	1050	42	0.83	1.09	632	1,390																
	1200	48	1.00	1.31	695	1,530																
	1300	51	1.09	1.43	724	1,593																
	1400	55	1.18	1.54	756	1,664																
	900	36	0.70	0.92	626	1,378																
Heavy Duty (HD)	1100	43	0.83	1.09	669	1,472																
mouty buty (mb)	1200	48	1.00	1.31	733	1,613																
	1300	51	1.09	1.43	763	1,679																
The above loads are in compli exceed 87% of hydraulic lifting extended at ground line with b	ı capacit	ty or 75%									M	aximı	ım ma	terial	densi	ty 210	0 kg/r	n³ (3,5	i00 lb/	yd³)		
Capacity based on ISO 7451. Bucket weight with General D	uty tips.										M	aximı	ım ma	terial	densi	ty 180	0 kg/r	n³ (3,0	00 lb/	yd³)		
											М	aximı	ım ma	terial	densi	ty 150	0 kg/r	n³ (2,5	00 lb/	yd³)		
											M	aximı	ım ma	terial	densi	ty 120	0 kg/r	n³ (2,0	100 lb/	yd³)		
											M	aximı	ım ma	terial	densi	ty 900	kg/m	³ (1,50	0 lb/y	d³)		
											N	ot rec	omme	nded								

Caterpillar recommends using appropriate work tools to maximize the value customers receive from our products. Use of work tools, including buckets, which are outside of Caterpillar's recommendations or specifications for weight, dimensions, flows, pressures, etc. may result in less-than-optimal performance, including but not limited to reductions in production, stability, reliability, and component durability. Improper use of a work tool resulting in sweeping, prying, twisting and/or catching of heavy loads will reduce the life of the boom and stick.

Bucket Specifications and Compatibility

Contact your Cat dealer for special bucket requirements.

With Pin Grabber Coupler								Va	ariabl	e Adjı	ustabl	le Boo	m				On	e-Pie	ce Bo	om		
Counterweight									3.	7 mt (8	8,157	lb)					3.	7 mt (8	B,157 I	b)		
Stick Length							2	500 m	m (8'2	2")	2	800 m	m (9'2	")	2	500 m	m (8'2	2")	2	800 m	m (9'2	<u>?")</u>
	W.Cash	VVIath	4000	capacity	***************************************	Veignt	Free on wheels	Dozer lowered	set of stabilizers lowered	Fully stabilized	Free on wheels	Dozer lowered	set of stabilizers lowered	Fully stabilized	Free on wheels	Dozer lowered	set of stabilizers lowered	Fully stabilized	Free on wheels	Dozer lowered	l set of stabilizers lowered	Fully stabilized
	mm	in	m³	yd³	kg	lb	Fre	Doz	1 S6	큔	Fre	Doz	1 S6	Full	Fre	Doz	1 S6	큔	Fre	Doz	1 S6	큔
	600	24	0.41	0.54	474	1,042																
	750	30	0.56	0.73	522	1,148																
	900	36	0.70	0.92	583	1,283																
General Duty (GD)	1050	42	0.83	1.09	632	1,390																
	1200	48	1.00	1.31	695	1,530																
	1300	51	1.09	1.43	724	1,593																
	1400	55	1.18	1.54	756	1,664																
	900	36	0.70	0.92	626	1,378																
	1100	43	0.83	1.09	669	1,472																
Heavy Duty (HD)	1200	48	1.00	1.31	733	1,613																
	1300	51	1.09	1.43	763	1,679																
The above loads are in complienced 87% of hydraulic lifting extended at ground line with because the board on 150 7451.	g capacit	ty or 75 %												terial								
Capacity based on ISO 7451. Bucket weight with General D	uty tips.										M	laximι	ım ma	terial	densi	ty 180	0 kg/r	n³ (3,0	00 lb/	yd³)		
											M	laximu	ım ma	terial	densi	ty 150	0 kg/r	n³ (2,5	00 lb/	yd³)		
											M	laximu	ım ma	terial	densi	ty 120	0 kg/r	n³ (2,0	00 lb/	yd³)		
											M	laximu	ım ma	terial	densi	ty 900	kg/m	³ (1,50	0 lb/y	d³)		
											N	ot rec	omme	nded								

Caterpillar recommends using appropriate work tools to maximize the value customers receive from our products. Use of work tools, including buckets, which are outside of Caterpillar's recommendations or specifications for weight, dimensions, flows, pressures, etc. may result in less-than-optimal performance, including but not limited to reductions in production, stability, reliability, and component durability. Improper use of a work tool resulting in sweeping, prying, twisting and/or catching of heavy loads will reduce the life of the boom and stick.

Work Tools Matching Guide

When choosing between various work tool models that can be installed onto the same machine configuration, consider work tool application, productivity requirements, and durability. Refer to work tool specifications for application recommendations and productivity information.

									iable	Adjı	ustab	le B							
	Counterweight			;	3.7 m	t (8,1	57 lb)						4.2 m	t (9,2	59 lb)		
			(1)			(2)			(3)			(1)			(2)			(3)	
	Stick Length	2500 mm (8'2")	2800 mm (9'2")	3300 mm (10'10")	2500 mm (8'2")	2800 mm (9'2")	3300 mm (10'10")	2500 mm (8'2")	2800 mm (9'2")	3300 mm (10'10")	2500 mm (8'2")	2800 mm (9'2")	3300 mm (10'10")	2500 mm (8'2")	2800 mm (9'2")	3300 mm (10'10")	2500 mm (8'2")	2800 mm (9'2")	3300 mm (10'10")
	H115Es																		
Hydraulic Hammer	H120Es																		
	H130Es																		
	MP318 CC Jaw																		
Multi Duranana	MP318 D Jaw																		
Multi-Processor	MP318 U Jaw																		
	MP318 S Jaw																		
Crusher	P315																		
Pulverizer	P215																		
Demolition and Sorting Grapple	G315B-D/R																		
0 10 137 01	S320B																		
Scrap and Demolition Shear	S325B																		
Compactor Plate	CVP75																		
	GSH15B 400 L (½ yd³)																		
Oranga Baal Crannia // ar F Tinas)	GSH15B 500 L (5% yd3)	1																	
Orange Peel Grapple (4 or 5 Tines)	GSH15B 600 L (¾ yd³)																		
	GSH15B 800 L (1 yd3)																		
Trash Grapple										are a t dea									
Thumbs		1				0	onsu	it you	11 Ou	t uou	101 10	or pri	opei	mate					
Rakes																			
Dedicated Coupler																			
Pin Grabber Coupler	CL-QC																		
(1) Dozer lowered	Work Tool is a ma									n Mo									
(2) 2 sets outriggers lowered	Pin-on or dedicat	ed co	ouple	r						the f							ıpler		
(3) Dozer and outrigger lowered	Pin-on only									the f			with	CL c	ouple	er			
	Over the front onl	У						1	Vot r	econ	ımen	ıded							

Offerings not available in all areas. Matches are dependent on Wheeled Excavator configurations. Consult your Cat dealer to determine what is offered in your area and for proper work tool match.

Note: Demolition and Sorting Grapple: D-Demolition shells, R-Recycling shells

Work Tools Matching Guide

When choosing between various work tool models that can be installed onto the same machine configuration, consider work tool application, productivity requirements, and durability. Refer to work tool specifications for application recommendations and productivity information.

									One	-Pie	ce B	oom							
	Counterweight			3	3.7 m	t (8,1	57 lb)					-	4.2 m	t (9,2	59 lb)		
			(1)			(2)			(3)			(1)			(2)			(3)	
	Stick Length	2500 mm (8'2")	2800 mm (9'2")	3300 mm (10'10")	2500 mm (8'2")	2800 mm (9'2")	3300 mm (10'10")	2500 mm (8'2")	2800 mm (9'2")	3300 mm (10'10")	2500 mm (8'2")	2800 mm (9'2")	3300 mm (10'10")	2500 mm (8'2")	2800 mm (9'2")	3300 mm (10'10")	2500 mm (8'2")	2800 mm (9'2")	3300 mm (10'10")
	H115Es																		
Hydraulic Hammer	H120Es																		
	H130Es																		
	MP318 CC Jaw																		
	MP318 D Jaw																		
Multi-Processor	MP318 P Jaw																		
	MP318 U Jaw																		
	MP318 S Jaw																		
Crusher	P315																		
Pulverizer	P215																		
Demolition and Sorting Grapple	G315B-D/R																		
Cavan and Damalitian Chapr	S320B																		
Scrap and Demolition Shear	S325B																		
Compactor Plate	CVP75																		
(1) Dozer lowered(2) 2 sets outriggers lowered(3) Dozer and outrigger lowered	Work Tool is a ma Pin-on or dedicat Pin-on only Over the front onl	ed co	ouple	r					Boom Over t Over t	the fr	ront o	only					pler		

Offerings not available in all areas. Matches are dependent on Wheeled Excavator configurations. Consult your Cat dealer to determine what is offered in your area and for proper work tool match.

Note: Demolition and Sorting Grapple: D-Demolition shells, R-Recycling shells

Lift Capacities – Variable Adjustable Boom

All values are in kg, bucket cylinder and bucket linkage installed, work tool: none, with counterweight (4200 kg), heavy lift on.

Load at	maximum re	ach (stick nose/bucket pin)	Loa	d over fro	nt		P Load	d over rea	r	(_ Loa	d over si	de		≥ Lo	ad point h	eight	
Long	S _T			3000 mm			4500 mm			6000 mm			7500 mm				=	
Stick 2800 mm		Undercarriage configuration		P	æ		P	GP	4	P	Œ	P.	P	GP	4	P	GP	mm
2800 IIIII	6000 mm	Rear dozer up Rear dozer down							*5150	3950 *5150	3450 3900				*2850	*2850 *2850	2600 *2850	6980
		Dozer and stabilizer down 2 sets of stabilizers down							*5150	*5150 *5150	*5150 *5150				*2850	*2850 *2850	*2850 *2850	
	4500 mm	Rear dozer up Rear dozer down				*6550	6050 *6550	5250 6000	5350	3800 *5850	3350 3800	3700	2600 *3850	2300 2600	*2750	2450 *2750	2150 2450	7720
		Dozer and stabilizer down 2 sets of stabilizers down				*6550	*6550 *6550	*6550 *6550	*5850	*5850 *5850	5600 *5850	*3850	*3850 *3850	3850 *3850	*2750	*2750 *2750	*2750 *2750	
	3000 mm	Rear dozer up Rear dozer down Dozer and stabilizer down				8000	5550 *8350 *8350	4800 5550 *8350	5150	3600 *6450 *6450	3150 3600 5350	3600	2550 5450 *5450	2200 2550 3800	*2750	2200 *2750 *2750	1900 2200 *2750	8100
		2 sets of stabilizers down Rear dozer up				*8350 7500	*8350 5100	*8350 4350	*6450 4900	*6450 3400	6200 2950	*5450 3500	*5450 2450	4350 2100	*2750 *2900	*2750 2100	*2750 1850	
	1500 mm	Rear dozer down Dozer and stabilizer down 2 sets of stabilizers down				*9700	*9700 *9700 *9700	5050 7900 9350	*7100	*7100 *7100 *7100	3400 5150 5950	*5700	5300 5350 5500	2450 3700 4250	*2900	*2900 *2900 *2900	2100 *2900 *2900	8190
	0 mm	Rear dozer up Rear dozer down Dozer and stabilizer down 2 sets of stabilizers down				7200 *10 100	4850 *10 100 *10 100 *10 100	4100 4800 7600 9000	4750 *7350	3250 *7350 *7350 *7350	2800 3250 4950 5800	3450 *5650	2350 5200 5250 5400	2050 2350 3600 4200	3150 *3200	2150 *3200 *3200 *3200	1850 2150 *3200 *3200	7990
	-1500 mm	Rear dozer up Rear dozer down Dozer and stabilizer down 2 sets of stabilizers down	*9000 *9000	8950 *9000 *9000 *9000	7300 8800 *9000 *9000	7100 *9600	4750 *9600 *9600 *9600	4000 4700 7500 8900	4650 *7000	3150 *7000 *7000 *7000	2700 3150 4900 5700				3450 *3750	2350 *3750 *3750 *3750	2050 2350 3600 *3750	7480
	-3000 mm	Rear dozer up Rear dozer down Dozer and stabilizer down	*11 000	9100 *11 000 *11 000	7450 8950 *11 000	7150	4800 *8050 *8050	4050 4750 7550	4700	3200 *5750 *5750	2750 3200 4950				4150	2850 *4700 *4700	2450 2850 4350	6580
		2 sets of stabilizers down	*11 000	*11 000	*11 000	*8050	*8050	*8050	*5750	*5750	*5750				*4700	*4700	*4700	

^{*}Limited by hydraulic rather than tipping load.

Lift capacity ratings are based on ISO 10567:2007, they do not exceed 87% of hydraulic lifting capacity or 75% of tipping load. The load point is the center line of the bucket pivot mounting pin on the stick. The oscillating axle must be locked. Lifting capacities are based on the machine standing on a firm uniform supporting surface and the Variable Boom Cylinder adjusted to the maximum length. For lifting capacity including bucket and/or quick coupler, the respective weight has to be subtracted from above values. The use of a work tool attachment point to handle/lift objects, could affect the machine lift performance.

Always refer to the appropriate Operation and Maintenance Manual for specific product information.

Lift Capacities – Variable Adjustable Boom

All values are in lb, bucket cylinder and bucket linkage installed, work tool: none, with counterweight (9,259 lb), heavy lift on.

Load at	maximum re	ach (stick nose/bucket pin)	Load	d over fro	nt		V Load	d over rea	ar		Loa	nd over si	de		≥_I ro	ad point h	neight	
Long	>>_			10 ft			15 ft			20 ft			25 ft				=	
Stick 9'2"		Undercarriage configuration	4	P	ŒP		7	ŒP		7	E	4	P	ŒP	4	P	ŒP	ft
72	20 ft	Rear dozer up Rear dozer down Dozer and stabilizer down 2 sets of stabilizers down							*11,000 *11,000 *11,000 *11,000	8,400 *11,000 *11,000 *11,000	7,400 8,200 *11,000 *11,000				*6,300 *6,300 *6,300 *6,300	*6,300 *6,300 *6,300 *6,300	5,900 *6,300 *6,300 *6,300	22.67
	15 ft	Rear dozer up Rear dozer down Dozer and stabilizer down 2 sets of stabilizers down				*14,200 *14,200 *14,200 *14,200	13,000 *14,200 *14,200 *14,200	11,300 12,600 *14,200 *14,200	11,500 11,400 *12,700 *12,700	8,200 *12,700 *12,700 *12,700	7,200 8,000 11,800 *12,700	*7,000 *7,000 *7,000 *7,000	5,600 *7,000 *7,000 *7,000	4,900 5,400 *7,000 *7,000	*6,000 *6,000 *6,000 *6,000	5,500 *6,000 *6,000 *6,000	4,800 5,300 *6,000 *6,000	25.23
	10 ft	Rear dozer up Rear dozer down Dozer and stabilizer down 2 sets of stabilizers down				17,300 17,200 *18,000 *18,000	12,000 *18,000 *18,000 *18,000	10,400 11,600 17,700 *18,000	11,000 11,000 *14,000 *14,000	7,800 *14,000 *14,000 *14,000	6,800 7,600 11,300 13,400	7,800 7,800 *11,200 *11,200	5,500 *11,200 *11,200 *11,200	4,700 5,300 8,000 9,400	*6,000 *6,000 *6,000 *6,000	4,900 *6,000 *6,000 *6,000	4,300 4,800 *6,000 *6,000	26.57
	5 ft	Rear dozer up Rear dozer down Dozer and stabilizer down 2 sets of stabilizers down				16,200 16,100 *20,900 *20,900	11,000 *20,900 *20,900 *20,900	9,400 10,600 16,600 20,100	10,600 10,500 *15,300 *15,300	7,300 *15,300 *15,300 *15,300	6,300 7,100 10,800 12,900	7,600 7,500 *12,400 *12,400	5,300 11,400 11,500 11,800	4,600 5,100 7,800 9,200	*6,400 *6,400 *6,400 *6,400	4,700 *6,400 *6,400 *6,400	4,000 4,500 *6,400 *6,400	26.87
	0 ft	Rear dozer up Rear dozer down Dozer and stabilizer down 2 sets of stabilizers down				15,500 15,400 *21,900 *21,900	10,400 *21,900 *21,900 *21,900	8,900 10,000 15,900 19,400	10,200 10,100 *15,900 *15,900	7,000 *15,900 *15,900 *15,900	6,000 6,800 10,400 12,500	7,400 7,400 *12,200 *12,200	5,100 11,200 11,300 11,600	4,400 4,900 7,600 9,000	6,900 6,900 *7,000 *7,000	4,800 *7,000 *7,000 *7,000	4,100 4,600 *7,000 *7,000	26.21
	–5 ft	Rear dozer up Rear dozer down Dozer and stabilizer down 2 sets of stabilizers down	*20,400 *20,400 *20,400 *20,400	19,200 *20,400 *20,400 *20,400	15,700 18,200 *20,400 *20,400	15,300 15,200 *20,700 *20,700	10,200 *20,700 *20,700 *20,700	8,700 9,800 15,700 19,100	10,000 10,000 *15,200 *15,200	6,800 *15,200 *15,200 *15,200	5,900 6,600 10,300 12,300				7,600 7,600 *8,300 *8,300	5,200 *8,300 *8,300 *8,300	4,500 5,100 7,800 *8,300	24.51
	-10 ft	Rear dozer up Rear dozer down Dozer and stabilizer down 2 sets of stabilizers down	*23,700 *23,700 *23,700 *23,700	19,500 *23,700 *23,700 *23,700	16,000 18,500 *23,700 *23,700	15,400 15,300 *17,300 *17,300	10,300 *17,300 *17,300 *17,300	8,800 9,900 15,800 *17,300	10,100 10,100 *12,200 *12,200	6,900 *12,200 *12,200 *12,200	6,000 6,700 10,400 *12,200				9,200 9,200 *10,400 *10,400	6,400 *10,400 *10,400 *10,400	5,500 6,200 9,500 *10,400	21.46

^{*}Limited by hydraulic rather than tipping load.

Lift capacity ratings are based on ISO 10567-2007, they do not exceed 87% of hydraulic lifting capacity or 75% of tipping load. The load point is the center line of the bucket pivot mounting pin on the stick. The oscillating axle must be locked. Lifting capacities are based on the machine standing on a firm uniform supporting surface and the Variable Boom Cylinder adjusted to the maximum length. For lifting capacity including bucket and/or quick coupler, the respective weight has to be subtracted from above values. The use of a work tool attachment point to handle/lift objects, could affect the machine lift performance.

Always refer to the appropriate Operation and Maintenance Manual for specific product information.

Lift Capacities – One-Piece Boom

All values are in kg, bucket cylinder and bucket linkage installed, work tool: none, with counterweight (4200 kg), heavy lift on.

Load at	maximum re	ach (stick nose/bucket pin)	Load	d over fro	nt		P Load	l over rea	r	(Loa	d over si	de		≥ Loa	ad point h	eight	
Long	\			3000 mm			4500 mm			6000 mm			7500 mm				=	
Stick 2800 mm		Undercarriage configuration		P	æ		4	æ	A.	P	æ		7	æ	4	P	æ	mm
2000 11111	6000 mm	Rear dozer up Rear dozer down Dozer and stabilizer down 2 sets of stabilizers down							*5150 *5150	3900 *5150 *5150 *5150	3450 3900 *5150 *5150				*3000	*3000 *3000 *3000	2650 3000 *3000 *3000	7000
	4500 mm	Rear dozer up Rear dozer down Dozer and stabilizer down 2 sets of stabilizers down							5300 *5700	3800 *5700 *5700 *5700	3350 3800 5550 *5700	3700 *4000	2650 *4000 *4000 *4000	2300 2650 3850 *4000	*2900 *2900	2500 *2900 *2900 *2900	2150 2500 *2900 *2900	7730
	3000 mm	Rear dozer up Rear dozer down Dozer and stabilizer down 2 sets of stabilizers down				7950 *8250	5550 *8250 *8250 *8250	4800 5500 *8250 *8250	5100 *6400	3600 *6400 *6400 *6400	3150 3600 5350 6150	3600 *5450	2550 5400 5450 *5450	2250 2550 3800 4350	*2950 *2950	2250 *2950 *2950 *2950	1950 2250 *2950 *2950	8120
	1500 mm	Rear dozer up Rear dozer down Dozer and stabilizer down 2 sets of stabilizers down				7450 *9700	5100 *9700 *9700 *9700	4400 5100 7850 9250	4900 *7050	3400 *7050 *7050 *7050	2950 3400 5100 5950	3500 *5700	2450 5250 5300 5450	2150 2450 3700 4250	3050 *3150	2150 *3150 *3150 *3150	1850 2150 *3150 *3150	8210
	0 mm	Rear dozer up Rear dozer down Dozer and stabilizer down 2 sets of stabilizers down				7200	4850 *10 200 *10 200 *10 200	4150 4850 7600 8950	4700 *7400	3250 7350 7350 *7400	2800 3250 4950 5750	3450 *5750	2400 5200 5250 5350	2050 2400 3600 4150	3150 *3500	2150 *3500 *3500 *3500	1900 2200 3300 *3500	8010
	-1500 mm	Rear dozer up Rear dozer down Dozer and stabilizer down 2 sets of stabilizers down	*8900 *8900	*8900 *8900 *8900 *8900	7400 8850 *8900 *8900	7100 *9800	4800 *9800 *9800 *9800	4050 4750 7500 8900	4650 *7200	3200 *7200 *7200 *7200	2750 3200 4900 5700				3400 *4200	2350 *4200 *4200 *4200	2050 2350 3600 4150	7500
	-3000 mm	Rear dozer up Rear dozer down Dozer and stabilizer down 2 sets of stabilizers down	*11 700	9150 *11 700 *11 700	7550 9000 *11 700 *11 700	7150	4850 *8450 *8450 *8450	4100 4800 7550 *8450	4700 *6100	3250 *6100 *6100 *6100	2800 3200 4900 5750				4150 *5150	2850 *5150 *5150 *5150	2500 2850 4350 5000	6600
	-4500 mm	Rear dozer up Rear dozer down Dozer and stabilizer down 2 sets of stabilizers down				*5500 *5500	5000 *5500 *5500 *5500	4300 5000 *5500 *5500							*4500	4250 *4500 *4500 *4500	3650 4250 *4500 *4500	5090

^{*}Limited by hydraulic rather than tipping load.

Lift capacity ratings are based on ISO 10567:2007, they do not exceed 87% of hydraulic lifting capacity or 75% of tipping load. The load point is the center line of the bucket pivot mounting pin on the stick. The oscillating axle must be locked. Lifting capacities are based on the machine standing on a firm uniform supporting surface. For lifting capacity including bucket and/or quick coupler, the respective weight has to be subtracted from above values. The use of a work tool attachment point to handle/lift objects, could affect the machine lift performance.

 $Always\ refer\ to\ the\ appropriate\ Operation\ and\ Maintenance\ Manual\ for\ specific\ product\ information.$

Lift Capacities – One-Piece Boom

All values are in lb, bucket cylinder and bucket linkage installed, work tool: none, with counterweight (9,259 lb), heavy lift on.

	Load at ma	aximum reach (stick nose/bud	cket pin)		[Load	d over fro	nt		T Load	d over rea	ar		Loa	nd over si	de		≥ _I Lo	ad point h	eight	
Long	>> _⊤			5 ft			10 ft			15 ft			20 ft			25 ft			#	36	
Stick 9'2"	<u> </u>	Undercarriage configuration		P	ŒP-		P	ŒP-		P	ŒP		P	œ	4	P	ŒP		P	Œ	ft
) <u>2</u>	25 ft	Rear dozer up Rear dozer down Dozer and stabilizer down 2 sets of stabilizers down																*7,400 *7,400 *7,400 *7,400	*7,400 *7,400 *7,400 *7,400	*7,400 *7,400 *7,400 *7,400	18.50
	20 ft	Rear dozer up Rear dozer down Dozer and stabilizer down 2 sets of stabilizers down										*11,000 *11,000 *11,000 *11,000	8,400 *11,000 9,300 *11,000	7,400 8,200 7,700 *11,000				*6,600 *6,600 *6,600 *6,600	*6,600 *6,600 *6,600 *6,600	5,900 6,500 6,200 *6,600	22.74
	15 ft	Rear dozer up Rear dozer down Dozer and stabilizer down 2 sets of stabilizers down										11,400 11,400 11,400 *12,400	8,200 *12,400 9,100 *12,400	7,200 8,000 7,500 *12,400	*7,400 *7,400 *7,400 *7,400	5,600 *7,400 6,300 *7,400	4,900 5,500 5,200 *7,400	*6,400 *6,400 *6,400 *6,400	5,500 *6,400 6,200 *6,400	4,800 5,400 5,100 *6,400	25.30
	10 ft	Rear dozer up Rear dozer down Dozer and stabilizer down 2 sets of stabilizers down							17,100 17,000 17,100 *17,800	12,000 *17,800 13,200 *17,800	10,400 11,500 10,800 *17,800	11,000 10,900 11,000 *13,800	7,800 *13,800 8,700 *13,800	6,800 7,600 7,100 13,300	7,800 7,700 7,800 *11,400	5,500 *11,400 6,200 *11,400	4,800 5,300 5,000 9,400	*6,500 *6,500 *6,500 *6,500	4,900 *6,500 5,600 *6,500	4,300 4,800 4,500 *6,500	26.61
	5 ft	Rear dozer up Rear dozer down Dozer and stabilizer down 2 sets of stabilizers down							16,100 16,000 16,100 *20,900	11,000 *20,900 12,300 *20,900	9,500 10,600 9,900 19,900	10,500 10,500 10,500 *15,300	7,400 *15,300 8,200 *15,300	6,400 7,100 6,700 12,800	7,600 7,500 7,600 *12,400	5,300 11,300 6,000 11,700	4,600 5,200 4,900 9,200	6,800 6,700 6,800 *6,900	4,700 *6,900 5,300 *6,900	4,100 4,600 4,300 *6,900	26.94
	0 ft	Rear dozer up Rear dozer down Dozer and stabilizer down 2 sets of stabilizers down				*11,500 *11,500 *11,500 *11,500	*11,500 *11,500 *11,500 *11,500	*11,500 *11,500 *11,500 *11,500	15,500 15,400 15,500 *22,100	10,500 *22,100 11,700 *22,100	9,000 10,100 9,400 19,300	10,200 10,100 10,200 *16,000	7,000 15,800 7,900 *16,000	6,100 6,800 6,400 12,400	7,400 7,400 7,400 *12,500	5,100 11,200 5,800 11,500	4,500 5,000 4,700 9,000	6,900 6,900 6,900 *7,800	4,800 *7,800 5,400 *7,800	4,200 4,700 4,400 *7,800	26.28
	−5 ft	Rear dozer up Rear dozer down Dozer and stabilizer down 2 sets of stabilizers down	*12,400 *12,400 *12,400 *12,400	*12,400 *12,400 *12,400 *12,400	*12,400 *12,400 *12,400 *12,400	*20,300 *20,300 *20,300 *20,300	19,300 *20,300 *20,300 *20,300	15,900 18,300 16,700 *20,300	15,300 15,200 15,300 *21,200	10,300 *21,200 11,600 *21,200	8,800 9,900 9,200 19,100	10,000 10,000 10,000 *15,600	6,900 *15,600 7,800 *15,600	6,000 6,700 6,300 12,300				7,600 7,500 7,600 *9,300	5,200 *9,300 5,900 *9,300	4,500 5,100 4,800 9,200	24.57
	-10 ft	Rear dozer up Rear dozer down Dozer and stabilizer down 2 sets of stabilizers down				*25,300 *25,300 *25,300 *25,300	19,700 *25,300 21,900 *25,300	16,200 18,600 17,000 *25,300	15,400 15,300 15,400 *18,200	10,400 *18,200 11,700 *18,200	8,900 10,000 9,300 *18,200	10,100 10,100 10,100 *13,100	7,000 *13,100 7,800 *13,100	6,000 6,800 6,300 12,400				9,200 9,100 9,200 *11,400	6,400 *11,400 7,200 *11,400	5,500 6,200 5,800 11,200	21.52
	–15 ft	Rear dozer up Rear dozer down Dozer and stabilizer down 2 sets of stabilizers down							*11,400 *11,400 *11,400 *11,400	10,900 *11,400 *11,400 *11,400	9,300 10,500 9,800 *11,400							*9,700 *9,700 *9,700 *9,700	9,600 *9,700 *9,700 *9,700	8,300 9,300 8,700 *9,700	16.37

^{*}Limited by hydraulic rather than tipping load.

Lift capacity ratings are based on ISO 10567:2007, they do not exceed 87% of hydraulic lifting capacity or 75% of tipping load. The load point is the center line of the bucket pivot mounting pin on the stick. The oscillating axle must be locked. Lifting capacities are based on the machine standing on a firm uniform supporting surface. For lifting capacity including bucket and/or quick coupler, the respective weight has to be subtracted from above values. The use of a work tool attachment point to handle/lift objects, could affect the machine lift performance.

 $Always\ refer\ to\ the\ appropriate\ Operation\ and\ Maintenance\ Manual\ for\ specific\ product\ information.$

M320F Wheeled Excavator Standard Equipment

Standard Equipment

Standard equipment may vary. Consult your Cat dealer for details.

ELECTRICAL

- Alternator, 115A
- Lighting
- -LED light package, including all working lights (compatible with falling object guard)
- -Boom working light
- -Cab interior LED light
- -Roading lights two front
- -Roading lights two LED modules rear
- -LED working lights, cab mounted (two front, one rear, and one counterweight for the rear camera)
- · Main shut-off switch
- · Maintenance free batteries, heavy duty
- Signal/warning horn
- · Electrical refueling pump

ENGINE

- Cat C7.1 engine with ACERT Technology Tier 4 Final compliant
- Aftertreatment technologies including the Cat Emission Module package (EM)
- Automatic Engine Speed Control (AESC), including one touch low idle
- Engine Idle Shutdown (EIS)
- Power mode selector
- Altitude 3000 m (9,842 ft)
- Automatic starting aid
- Fuel/water separator with water in fuel switch

HYDRAULICS

- · Adjustable hydraulic sensitivity
- Auxiliary boom and stick lines
- All Cat XTTM-6 ES hoses
- Anti-drift valves for bucket and tool control/multi-function circuits
- Basic control circuits:
- Medium pressure
- Two-way, medium pressure circuit, for rotating or tilting of work tools
- Tool control/multi function
 - One/two-way high pressure for hammer application or opening and closing of a work tool
- Programmable flow and pressure for up to 10 work tools selection via monitor
- Quick coupler circuit and lines for hydraulic quick coupler – not compatible with new Cat Pin Grabber Quick Coupler
- BLCV including overload warning device
- Heavy lift mode
- Load-sensing hydraulic system

- Separate swing pump
- SLCV
- · Stick regeneration circuit

OPERATOR STATION

- ROPS cab structure compliant with 2006/42/EC and tested according to ISO 12117-2:2008
- · Adjustable armrests
- Air conditioner, heater and defroster with automatic climate control
- Cigarette lighter (24 volt)
- Beverage cup/can holder
- Bolt-on FOGS capability
- · Bottle holder
- Bottom mounted intermittent (four speeds) wiping system that covers the upper and lower windshield glass
- · Cameras
- Rear mounted wide angle camera (integrated into the counterweight) display through the cab monitor
- Right side wide angle camera, mounted on the cooling hood, displayed on a dedicated color large monitor
- Coat hook
- Cruise Control System
- Fastened seat belt warning signal
- Floor mat, washable, with storage compartment
- FM Radio with CD player, speakers and USB port
- Fully adjustable suspension seat
- Instrument panel and gauges
- Information and warning messages in local language
- Gauges for fuel level, engine coolant, Diesel Exhaust Fluid (DEF) and hydraulic oil temperature
- Filters/fluids change intervals
- Indicators for headlights, turning signal, low fuel, engine dial setting
- -Clock with 10-day backup battery
- Interior LED lighting with door switch
- Joystick pilot operated
- Laminated upper front windshield
- Left side console, tiltable, with lock out for all controls
- Literature holder in right hand side panel
- Mobile phone holder
- Parking brake
- Pin-code, engine start prevention
- Power supply, 12V-10A

- Rain protector*
- Rear window, emergency, tempered glass, with hammer
- Retractable seat, integrated into the seat
- Safety lever, integrated into the left console
- Sealed cab with positive filtered ventilation
- Skylight, laminated glass
- Sliding door windows
- Steering column, adjustable height and angle
- Storage area suitable for a lunch box
- Sunshade for windshield and skylight

UNDERCARRIAGE

- · All wheel drive
- · Automatic axle/break lock
- Creeper speed
- · Electronic swing and travel lock
- Heavy-duty axles, advanced disc brake system and travel motor, adjustable braking force
- Oscillating front axle, lockable, with remote greasing point
- Tires, 10.00-20 16 PR, dual
- Steps with toolbox in undercarriage (left and right)
- Two-piece drive shaft
- Two speed hydrostatic transmission

OTHER EQUIPMENT

- Auto-lube, centralized greasing (implement and swing gear)
- Automatic swing brake
- Bucket linkage with diverter valve
- Counterweight, 3700 kg (8,157 lb)
- Engine emergency shutoff switchMirrors, wide angle, frame and cab
- Product Link
- S·O·SSM sampling valves for engine oil, hydraulic oil and coolant
- *Not compatible with the falling objects guards

M320F Wheeled Excavator Optional Equipment

Optional Equipment

Optional equipment may vary. Consult your Cat dealer for details.

AUXILIARY CONTROLS AND LINES

- Basic control circuits:
- -Second high pressure
- Additional two-way, high pressure circuit, for tools requiring a second high or medium pressure function
- Cat BIO HYDO Advanced HEES biodegradable hydraulic oil
- SmartBoom

FRONT LINKAGE

- Booms
- -One-piece boom, 5350 mm (17.55 ft)
- -VA boom (two piece), 5260 mm (17.26 ft)
- Sticks
- -2500 mm (8'2")
- -2800 mm (9'2")
- -3300 mm (10'10") Industrial stick with drop nose*

ELECTRICAL

- Back-up alarm with three selectable modes
- · Rotating beacon on cab

OPERATOR STATION

- · Joystick steering
- Seat, adjustable high-back
- -comfort, air-suspension, heated (vertical)
- deluxe with headrest, air suspension, heated and ventilated
- -headrest, on all seats
- Windshield
- -One-piece high impact resistant
- -70/30 split, openable
- Mirrors heated, frame and cab

UNDERCARRIAGE

- · Rear blade only
- Front blade/rear outriggers
- Front outriggers/rear blade
- Front and rear outriggers
- Spacer rings for tires
- Travel restraint, for roading with a clamshell
- · Wide axles
- Wide rear blade
- Wide blade rear/outriggers front

OTHER EQUIPMENT

- Cat Machine Security System (MSS)
- Cooling protection package for dusty applications (available in 2015)
- Counterweight, 4200 kg (9,259 lb)
- Fenders, front and rear
- Ride Control
- Tires (see pg. 22)
- Work Tools (see pg. 25-28)
- · Joystick pattern, changeable

^{*}Available in 2015.

For more complete information on Cat products, dealer services, and industry solutions, visit us on the web

at www.cat.com

© 2015 Caterpillar All rights reserved

Materials and specifications are subject to change without notice. Featured machines in photos may include additional equipment. See your Cat dealer for available options.

CAT, CATERPILLAR, SAFETY.CAT.COM, their respective logos, "Caterpillar Yellow" and the "Power Edge" trade dress, as well as corporate and product identity used herein, are trademarks of Caterpillar and may not be used without permission.

VisionLink is a trademark of Trimble Navigation Limited, registered in the United States and in other countries.

AEHQ7376 (01-2015) (North America)

